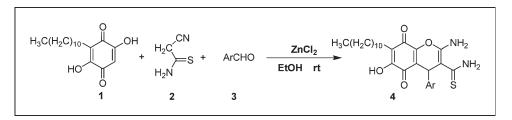
Zinc Chloride-Catalyzed One-Pot, Three-Component Synthesis of 5,8-Dihydro-5,8-dioxo-4*H*-chromene Derivatives

Vakiti Srinivas and Vedula Rajeswar Rao*

Department of Chemistry, National Institute of Technology, Warangal, Andhra Pradish, India *E-mail: vrajesw@yahoo.com Received September 3, 2010 DOI 10.1002/jhet.849

Published online 23 November 2011 in Wiley Online Library (wileyonlinelibrary.com).



An efficient zinc chloride-catalyzed one-pot synthesis of 5,8-dihydro-5,8-dioxo-4*H*-chromene derivatives have been achieved by the reaction of 2,5-dihydroxy-6-undecyl-1,4-bezoquinone, cyanothioacetamide, and aromaticaldehyde, in EtOH at room temperature. The structures of the products were characterized by IR, ¹H-NMR, mass spectra, and elemental analyses.

J. Heterocyclic Chem., 49, 417 (2012).

INTRODUCTION

Mass screening program of natural product by the National Cancer Institute has been identified the quinone moiety as an important pharmacophoric element for cytotoxic activity [1,2]. Compounds containing the quinone group represent an important class of biologically active molecules that are widespread in nature [3]. The chemistry of quinones is largely dependent on the substituent being either on the quinonic or on adjacent rings. This is reflected in their chemical reactivity, especially in heterocyclic quinones [4]. The efficiency of the quinonic compounds in inhibiting cancer cell growth is believed to stem from their participation in key cellular redox mechanisms with consequent generation of highly reactive oxygen species (ROS). The ROS turn out to modify and degrade nucleic acids and proteins within the cells [5,6].

One of the most simple 1,4-benzoquinonic compound isolated from natural sources is embelin (1). Compound 1 shows a diversity of relevant biological activities such as chemopreventive effect against DENA/PB-induced hepatocarcinogenesis in Wistar rats [7], antifertility effects [8], and *in vitro* cytotoxic activity against B16 and XC cell lines [9]. In addition, recent studies have shown that embelin is a fairly potent, nonpeptidic, cellpermeable inhibitor of XIAP (X-linked inhibitor of apoptosis protein), and it represents a promising lead compound for designing an entirely new class of anticancer agents that target the BIR3 domain of XIAP [10,11].

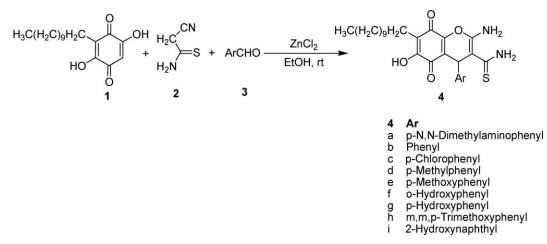
From the above facts, we are interested in developing newer synthetic methods for the construction of embelin derivatives. As a part of our continuing interest in the development of new synthetic methods in heterocyclic chemistry and multicomponent reactions [12,13], herein we describe an efficient synthesis of 5,8-dihydro-5,8-dioxo-4*H*-chromene derivatives *via* a three-component reaction.

RESULTS AND DISCUSSION

The one-pot, three-component condensation reactions of embelin (1) with cyanothioacetamide (2) and aromatic aldehydes (3) in the presence of $ZnCl_2$ in EtOH at room temperature afforded corresponding 2-amino-4-(substitutedphenyl)-5,8-dihydro-6-hydroxy-5,8-dioxo-7-undecyl-4*H*-chromene-3-carbothioamides (4) in good yields (Scheme 1).

The mechanism of the reaction can be explained by the fact that in the presence of Lewis acid, cyanothioacetamide 2 reacts with aldehyde 3 to afford intermediate 5 (Scheme 2). The intermediate 5 on reaction with embelin can form another intermediate 6. Compound 6on cyclization will give the product 4.

The compound 4a can also be prepared by alternative stepwise method (Scheme 3). Involving condensation of embelin with 5a resulted in the formation of 4a. The compound 5a was prepared by following the literature procedure [14]. The yields of the products are good in a one-step process (85–93%). Compounds obtained by both the methods were found to be identical by mixed melting points measurements and co-TLC and spectral data. The product 4 was shown to have quinone moiety intact by its behavior toward Zn/AcOH in a reduction and re-aerial oxidation test. The structures of 4a-i were Scheme 1. One-pot reaction of 2,5-dihydroxy-6-undecyl-1,4-bezoquinone, cyanothioacetamide, and aromatic aldehydes.



confirmed from their analytical, IR, ¹H–NMR, and mass spectra.

The mass spectra of these compounds displayed molecular ion peaks at the appropriate m/z values. The ¹H-NMR spectrum of **4a** consists of a triplet for the end CH₃ of alkyl group ($\delta = 0.87$ ppm), a multiplet for $-(CH_2)_9-(\delta = 1.20-1.30$ ppm), a triplet for allylic CH₂ ($\delta = 2.35$ ppm), a singlet for the NMe₂ ($\delta = 3.14$ ppm), two doublets for aromatic protons ($\delta = 6.71$ ppm and $\delta = 7.98$ ppm), a singlet for NH₂ ($\delta = 7.35$ ppm) and another singlet to thioamide NH₂ ($\delta = 7.45$ ppm) protons, and a singlet for the CH of pyran ring ($\delta = 8.68$ ppm).

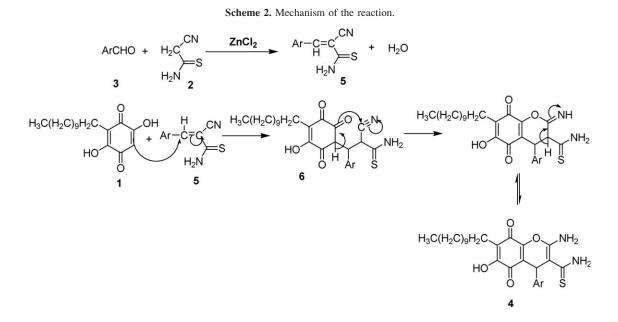
EXPERIMENTAL

Melting points were determined in open capillaries with a "cintex" melting point apparatus, Mumbai, India. Melting points were uncorrected, and CHNS analysis was done by Carlo Erba EA 1108 automatic elemental analyzer. The purity

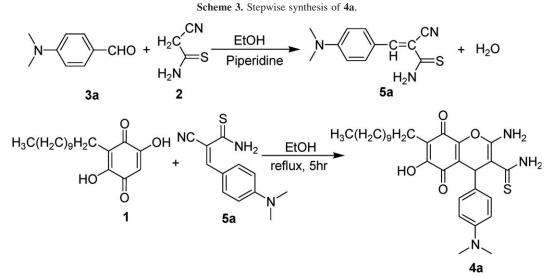
of the compounds was checked by TLC plates (E.Merek, Mumbai, India). IR spectra (KBr) were recorded on a BrukerWM-4(X) spectrometer (577model). ¹H-NMR spectra were recorded on a Bruker WM-400-MHz spectrometer in δ ppm using TMS as internal standard. The NH protons were exchanged with D₂O. Mass spectra (EI-MS) were determined on a Perkin Elmer (SCIEX API-2000, ESI) at 12.5 eV.

General procedure synthesis of 2-amino-5,8-dihydro-6-hydroxy-5,8-dioxo-4-ary-7-undecyl-4H-chromene-3-carbothioamide (4). A mixture of 2,5-dihydroxy-6-undecyl-1,4bezoquinone (1 mmol), cyanothioacetamide (1 mmol) and aromatic aldehydes (1 mmol) and $ZnCl_2$ (100 mg) in ethyl alcohol (10 mL) was stirred at room temperature for 5 h. Then the reaction mixture was cooled and poured into cold water, and the solid separated was filtered off. The crude product was purified by recrystallization from ethanol to give 4.

Synthesis of 2-amino-4-(4-(dimethylamino)phenyl)-5,8dihydro-6-hydroxy-5,8-dioxo-7-undecyl-4*H*-chromene-3-carbothioamide (4a). An equimolar mixture of 2,5-dihydroxy-6undecyl-1,4-bezoquinone (1 mmol) and 2-cyano-3-(4-



Zinc Chloride-Catalyzed One-Pot, Three-Component Synthesis of 5,8-Dihydro-5,8-dioxo-4H-chromene Derivatives



(dimethylamino)phenyl)prop-2-enethioamide (5a; 1 mmol) was refluxed in ethanol in the presence of piperidine for 3 h. The reaction mixture was cooled, and the solid separated was filtered and recrystallised from ethanol.

2-Amino-4-(4-(dimethylamino)phenyl)-5,8-dihydro-6-hydroxy-5,8-dioxo-7-undecyl-4H-chromene-3-carbothioamide (4a). Brown solid, yield 85%, m.p. 199-200°C; IR (KBr) v: 3288 (NH₂ stretching of CSNH₂), 3152 (NH₂), 1612 (quinone C=O), 1376 ($\tilde{C=S}$) cm⁻¹; ¹H-NMR (400 MHz, DMSO-*d*₆) (δ ppm): 0.87 (t, 3H, end CH₃), 1.20-1.30 (m, 18H, -(CH₂)₉-), 2.35 (t, 2H, allylic CH₂), 3.14 (s, 6H, NMe₂), 6.71 (d, 2H, J = 6.9Hz, ArH), 7.98 (d, 2H, J = 6.67Hz, ArH), 7.35 (bs, 2H, NH₂), 7.45 (bs, 2H, NH₂), 8.68 (s, 1H, CH of pyran ring). EI-MS m/ z 525 (M⁺); Anal. calcd. for C₂₉H₃₉N₃O₄S: C, 66.26; H, 7.48; N, 7.99; S, 6.10. Found: C, 66.29; H, 7.51; N, 7.94; S, 6.12%.

2-Amino-5,8-dihydro-6-hydroxy-5,8-dioxo-4-phenyl-7-undecyl-4H-chromene-3-carbothioamide (4b). Black solid, yield 89%, m.p. 187-188°C; IR (KBr) v: 3329 (NH2 stretching of CSNH₂), 3210 (NH₂), 1620 (quinone C=O), 1370 (C=S) cm⁻¹; ¹H-NMR (400 MHz, DMSO- d_6) (δ ppm): 0.83 (t, 3H, end CH₃), 1.22-1.30 (m, 18H, -(CH₂)₉-), 2.35 (t, 2H, allylic CH₂), 7.30-7.55 (m, 5H, ArH), 8.18 (s, 1H, CH of pyran ring). Anal. calcd. for C27H34N2O4S: C, 67.19; H, 7.10; N, 5.80; S, 6.64. Found: C, 67.16; H, 7.14; N, 5.84; S, 6.61%.

2-Amino-4-(4-chlorophenyl)-5,8-dihydro-6-hydroxy-5,8-dioxo-7-undecyl-4H-chromene-3-carbothioamide (4c). Black solid, yield 90%, m.p. 208-209°C; IR (KBr) v: 3330 (NH₂ stretching of CSNH₂), 3215 (NH₂), 1624 (quinone C=O), 1366 (C=S) cm⁻¹; ¹H-NMR (400 MHz, DMSO- d_6) (δ ppm): 0.83 (t, 3H, end CH₃), 1.22-1.30 (m, 18H, -(CH₂)₉-), 2.35 (t, 2H, allylic CH₂), 7.52-7.65 (m, 4H, ArH), 8.45 (s, 1H, CH of pyran ring). Anal. Calcd. for C₂₇H₃₃ClN₂O₄S: C, 62.72; H, 6.43; N, 5.42; S, 6.20. Found: C, 62.70; H, 6.47; N, 5.45; S, 6.24%.

2-Amino-5,8-dihydro-6-hydroxy-5,8-dioxo-4-p-tolyl-7-undecyl-4H-chromene-3-carbothioamide (4d). Green solid, yield 91%, m.p. 162-163°C; IR (KBr) v: 3357 (NH₂ stretching of CSNH₂), 3288 (NH₂), 1640 (quinone C=O), 1291 (C=S) ст⁻¹; ¹Н NMR (400 MHz, DMSO-*d*₆) (δ ppm): 0.83 (t, 3H, end CH₃), 1.22-1.30 (m, 18H, -(CH₂)₉-), 2.25 (t, 2H, allylic CH₂), 2.46 (s, 3H, p-CH₃), 7.24 (d, 2H, ArH), 7.78 (d, 2H, ArH), 8.05 (s, 1H, CH of pyran ring), 9.68 (bs, 2H, NH₂), 10.05 (bs, 2H, NH₂). Anal. calcd. for C₂₈H₃₆N₂O₄S: C, 67.71; H, 7.31; N, 5.64; S, 6.46. Found: C, 67.74; H, 7.34; N, 5.68; S, 6.48%.

2-Amino-5,8-dihydro-6-hydroxy-4-(4-methoxyphenyl)-5,8-dioxo-7-undecyl-4H-chromene-3-carbothioamide (4e). Light yellow solid, yield 85%, m.p. 176-177°C; IR (KBr) v: 3396 (NH₂ stretching of CSNH₂), 3315 (NH₂), 1641 (quinone C=O), 1257 ($\tilde{C}=S$) cm⁻¹; ¹H-NMR (400 MHz, DMSO- d_6) (δ ppm): 0.84 (t, 3H, end CH₃), 1.22–1.30 (m, 18H, -(CH₂)₉-), 2.35 (t, 2H, allylic CH₂), 3.86 (s, 3H, p-OCH₃), 7.14 (d, 2H, J =6.6Hz, ArH), 7.97 (d, 2H, J = 6.3Hz, ArH), 8.06 (s, 1H, CH of pyran ring), 9.48 (bs, 2H, NH₂), 9.98 (bs, 2H, NH₂). Anal. calcd. for C₂₈H₃₆N₂O₅S: C, 65.60; H, 7.08; N, 5.46; S, 6.25. Found: C, 65.63; H, 7.00; N, 5.44; S, 6.28%.

2-Amino-5,8-dihydro-6-hydroxy-4-(2-hydroxyphenyl)-5,8-dioxo-7-undecyl-4H-chromene-3-carbothioamide (4f). Brown solid, yield 89%, m.p. 189-190°C; IR (KBr) v: 3435 (NH₂ stretching of CSNH₂), 3291 (NH₂), 1611 (quinone C=O), 1359 (C=S) cm⁻¹; ¹H-NMR (400 MHz, DMSO-*d*₆) (δ ppm): 0.85 (t, 3H, end CH₃), 1.20-1.30 (m, 18H, -(CH₂)₉-), 2.35 (t, 2H, allylic CH₂), 7.40–7.48 (m, 2H, ArH), 7.78–7.80 (m, 1H, ArH), 7.98 (d, 1H, J = 6 Hz, ArH), 8.98 (s, 1H, CH of pyran ring), 9.80 (bs, 2H, NH₂), 10.30 (bs, 2H, NH₂). Anal. calcd. for C₂₇H₃₄N₂O₅S: C, 65.04; H, 6.87; N, 5.62; S, 6.43. Found: C, 65.00; H, 6.85; N, 5.65; S, 6.47%.

2-Amino-5,8-dihydro-6-hydroxy-4-(4-hydroxyphenyl)-5,8-dioxo-7-undecyl-4H-chromene-3-carbothioamide (4g). Green solid, yield 93%, m.p. 171-172°C; IR (KBr) v: 3422 (NH₂ stretching of CSNH₂), 3242 (NH₂), 1612 (quinone C=O), 1369 (C=S) cm⁻¹; ¹H-NMR (400 MHz, DMSO-d₆) (δ ppm): 0.84 (t, 3H, end CH₃), 1.18-1.30 (m, 18H, -(CH₂)₉-), 2.28 (t, 2H, allylic CH₂), 6.96 (d, 2H, J = 6Hz, ArH), 7.95 (d, 2H, J = 6.6Hz, ArH), 8.10 (s, 1H, CH of pyran ring), 9.48 (bs, 2H, NH₂), 9.95 (bs, 2H, NH₂). Anal. calcd. for C₂₇H₃₄N₂O₅S: C, 65.04; H, 6.87; N, 5.62; S, 6.43. Found: C, 65.10; H, 6.89; N, 5.65; S, 6.40%.

2-Amino-5,8-dihydro-6-hydroxy-4-(3,4,5-trimethoxyphenyl)-5,8-dioxo-7-undecyl-4H-chromene-3-carbothioamide (4h). Yellow solid, yield 91%, m.p. 197-198°C; IR (KBr) v: 3393 (NH₂ stretching of CSNH₂), 3260 (NH₂), 1633 (quinone C=O), 1335 (C=S) cm⁻¹; ¹H-NMR (400 MHz, DMSO- d_6) (δ ppm): 0.83 (t, 3H, end CH₃), 1.22–1.30 (m, 18H, –(CH₂)₉–), 2.35 (t, 2H, allylic CH₂), 3.85 (s, 3H, OCH₃), 3.91 (s, 6H, OCH₃), 7.44 (s, 2H, ArH), 8.15 (s, 1H, CH of pyran ring), 9.64 (bs, 2H, NH₂), 10.17 (bs, 2H, NH₂). Anal. calcd. for C₃₀H₄₀N₂O₇S: C, 62.91; H, 7.04; N, 4.89; S, 5.60. Found: C, 62.74; H, 7.00; N, 4.86; S, 5.64%.

2-Amino-5,8-dihydro-6-hydroxy-4-(2-hydroxynaphthalen-1-yl)-5,8-dioxo-7-undecyl-4H-chromene-3-carbothioamide (4i). Brown solid, yield 92%, m.p. 177–178°C; IR (KBr) v: 3405 (NH₂ stretching of CSNH₂), 3306 (NH₂), 1689 (quinone C=O), 1343 (C=S) cm⁻¹; ¹H-NMR (400 MHz, DMSO- d_6) (δ ppm): 0.82 (t, 3H, end CH₃), 1.10–1.23 (m, 18H, –(CH₂)₉–), 2.31 (t, 2H, allylic CH₂), 7.74–7.80 (m, 2H, ArH), 7.85–7.90 (m, 1H, ArH), 8.13 (d, 1H, ArH), 8.32 (d, 1H, ArH), 8.60 (d, 1H, ArH), 9.81 (s, 1H, CH of pyran ring), 9.95 (bs, 2H, NH₂), 10.38 (bs, 2H, NH₂). Anal. calcd. for C₃₁H₃₆N₂O₅S: C, 67.86; H, 6.61; N, 5.11; S, 5.84. Found: C, 67.88; H, 6.58; N, 5.14; S, 5.82%.

CONCLUSIONS

We find a novel zinc chloride-catalyzed one-pot method for the synthesis of 5,8-dihydro-5,8-dioxo-4*H*-chromene derivatives. This method has an advantage of one-step, easy work-up, milder reaction conditions, and good yields.

Acknowledgments. The authors thank the University Grants Commission New Delhi (F.No. 32-201/2006 (SR)) for financial support.

REFERENCES AND NOTES

[1] Driscoll, J. S.; Hazard, G. F.; Wood, H. B. Cancer Chemother Rep Part 2 1974, 4, 1.

[2] Liu, K. C.; Li, J.; Sakya, S. Mini-Rev Med Chem 2004, 4, 1105.

[3] Dewick, P. M. Medicinal Natural Products, 2nd ed.; Wiley: Chichester, UK, 2002.

[4] Tisler, M. In Advances in Heterocyclic Chemistry; Katritzky, A. R., Ed.; Academic Press: London, 1989; Vol. 45, p 37.

[5] Waris, G.; Ahsan, H. J Carcinog 2006, 5, 14.[6] Shiah, S. G.; Chuang, S. E.; Chau, Y. P.; Shen, S. C.; Kuo,

M. L. Cancer Res 1999, 59, 391.

[7] Sreepriya, M.; Bali, G. Fitoterapia 2005, 76, 549.

[8] Wango, E. O. Acta Biol Hung 2005, 56, 1.

[9] Podolak, I.; Galanty, A.; Janeczko, Z. Fitoterapia 2005, 76, 333.

[10] Nikolovska-Coleska, Z.; Xu, L.; Hu, Z.; Tomita, Y.; Li, P.;

Roller, P. P.; Wang, R.; Fang, X.; Guo, R.; Zhang, M.; Lippman, M.

E.; Yang, D.; Wang, S. J Med Chem 2004, 47, 2430.
[11] Chen, J.; Nikolovska-Coleska, Z.; Wang, G.; Qiu, S.;

Wang, S. Bioorg Med Chem Lett 2006, 16, 5805.

[12] Rajeswar Rao, V.; Vijaya Kumar, P. Synth Commun 2006, 36, 2157.

[13] Srinivas, V.; Rajeswar Rao, V. J Chem Res 2009, 11, 679.

[14] Tahani, M.; Mutairi, A.; Hassan, M.; Hazimi, A.; Fatma, E.

M.; Baih, E. J Saudi Chem Soc 2009, 13, 199.